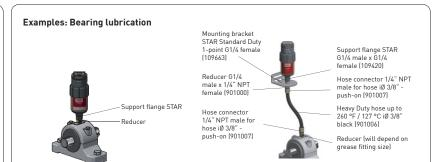
perma STAR VARIO - Quick Start Guide

1. Predefine installation / Select lubricant, discharge period + connecting parts

Average lubricant discharge chart (approximate)


		60cc			120cc			250cc	
SETTING / MONTH	cc per DAY	cc per WEEK	cc per MONTH	cc per DAY	cc per WEEK	cc per MONTH	cc per DAY	cc per WEEK	cc per MONTH
1	2	15	60	4	28	120	8.3	58.3	250
2	1	7.5	30	2	14	60	4.2	29.2	125
3	0.7	5	20	1.3	9.3	40	2.8	19.4	83.33
4	0.5	3.75	15	1	7	30	2.1	14.6	62.5
5	0.41	3	12	0.8	5.6	24	1.7	11.7	50
6	0.33	2.5	10	0.7	4.7	20	1.4	9.7	41.67
7	0.29	2.14	8.6	0.6	4	17.14	1.2	8.3	35.71
8	0.25	1.87	7.5	0.5	3.5	15	1	7.3	31.25
9	0.22	1.66	6.67	0.4	3.1	13.33	0.9	6.5	27.78
10	0.2	1.5	6	0.4	3	12	0.9	6.3	25
11	0.18	1.36	5.45	0.4	2.8	10.9	0.8	5.6	22.72
12	0.17	1.22	5	0.4	2.5	10	0.7	5.2	20.8




2 Branava luba naint







Direct mounting



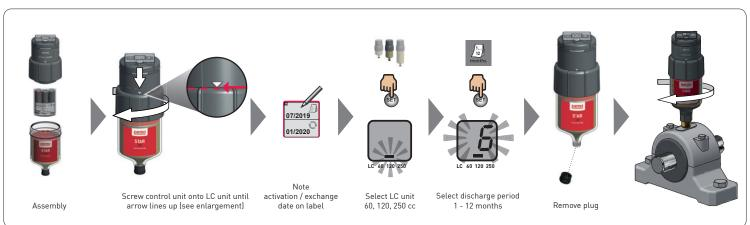
Remote mounting \rightarrow for lube-points with vibration, limited mounting space, high temperature







3. Activation / Installation of lubrication system



Quick Reference

Feature	Description	
Low battery indicator	If the battery set which has been inserted is damaged, faulty or flat "Lo" will be registered on the LCD display and the red LED will flash. The batteries cannot be used. A new set of batteries is required for each new lubricator cartridge in order to ensure optimal lubricator performance.	Lo
Purge	Access the purge feature by holding down the SET button for 10 seconds. Release the button when "PU" appears and the purge will start automatically and show the "PU" LCD display. The green LED will flash. The purge cycle runs for 3 complete revolutions of the drive spindle to deliver around 6cc of grease. It can be stopped at any time by pushing the SET button once.	
	Normal operation: - Green LED's flash every 7 seconds - LCD screen displays time & volume	5
LED Light & LCD	Run cycle (lubricant being delivered): - Green LED's flash every second - LCD screen displays "ru"	
LED's now positioned at 4 locations around the sides of the Drive.	Empty Lubricant Cartridge (LC): - Red LED's double flash every 2 seconds - LCD screen displays "LC"	
Replaces single LED located on top of Drive.	Blockage / Back Pressure Overload (OL): - Red LED's double flash every 7 seconds - LCD screen displays "OL"	
The view of the vi	Purge (PU): - Green LED's flash every second - LCD screen displays "PU"	

Standard applications -20 °C to + 60 °C -4 °F to +140 °F Low temperature applications -40 °C to + 60 °C -40 °F to +140 °F Use Battery pack STAR VARIO 101351 Use Battery pack STAR VARIO low temperature 902292 (Cage reusable)